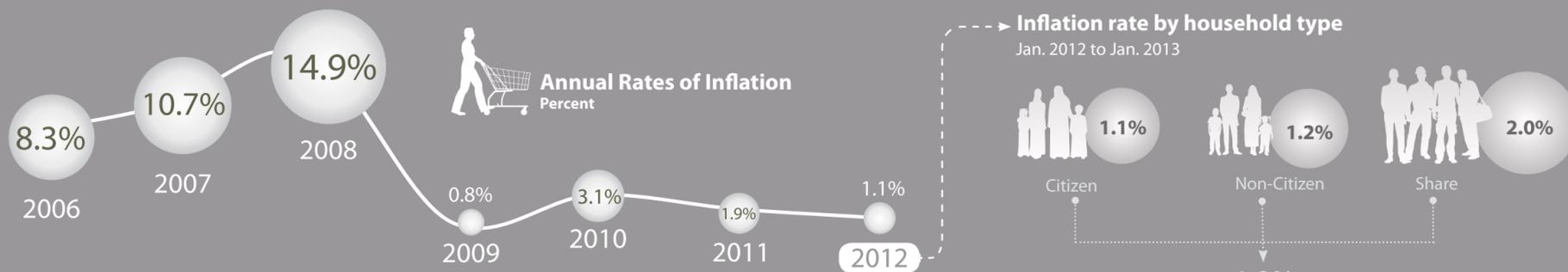


Inflation in Abu Dhabi

January 2013



مركز الإحصاء - أبوظبي
STATISTICS CENTRE - ABU DHABI



Inflation

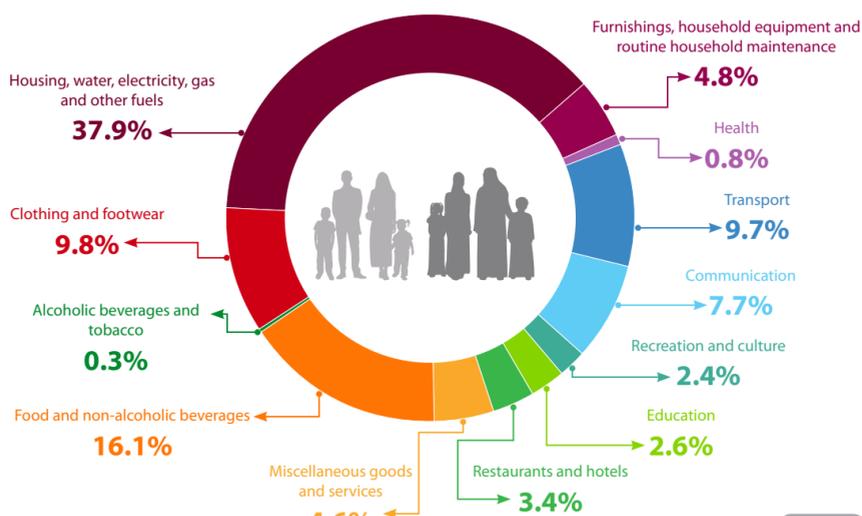
The inflation rate is a measure of how prices are changing over time. It is calculated as the percentage change in the level of prices (CPI) between two time periods.

CPI during 2012 & 2013

	Jan	Feb	Mar	Apr	May	Jun	Jul	Aug	Sep	Oct	Nov	Dec
2012	122.0	121.9	122.2	122.5	122.8	123.0	123.4	123.3	123.7	123.7	123.6	123.3
2013	123.5											
Change%	1.2%▲											

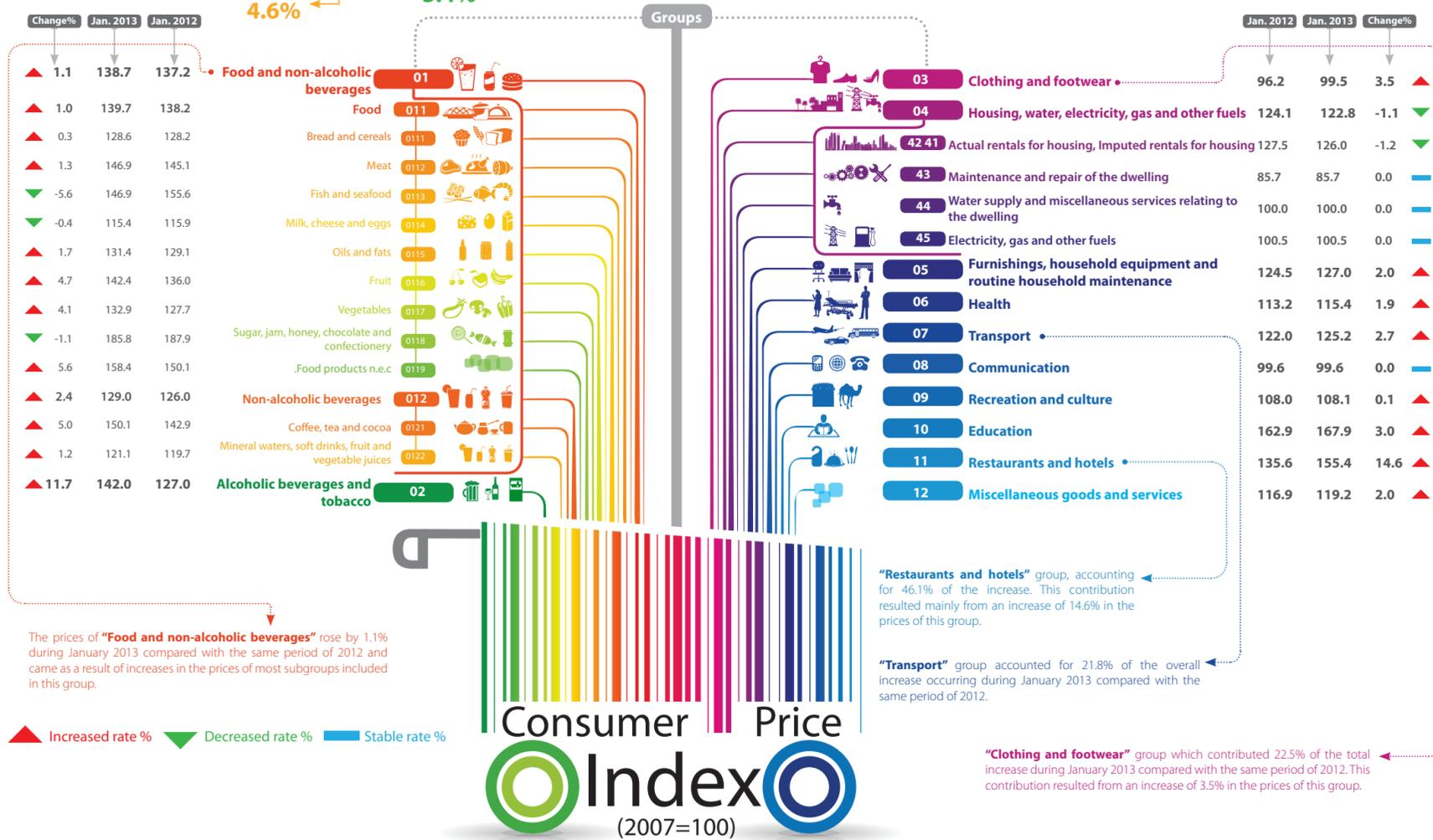
Each month, across Abu Dhabi, SCAD collects the prices of hundreds of goods and services (collectively called the 'basket'). The total cost of this basket for a given month is calculated as an index number (e.g. 123.5). This index number is called the Consumer Price Index or CPI.

Main Expenditure Groups



Weights

Households will spend more on some expenditure groups than other groups. To represent the average spending patterns of consumers, the calculation of the CPI uses weights. That is, the goods and services in the basket are weighted according to the share they constitute of the total consumer spending. In other words, if the household spending for a given month was AED 1,000, then, on average, "Food and beverages" might represent AED 161 (or 16.1 percent), while "Housing", would represent AED 379, or 37.9 percent of total expenditure.



The prices of "Food and non-alcoholic beverages" rose by 1.1% during January 2013 compared with the same period of 2012 and came as a result of increases in the prices of most subgroups included in this group.

"Restaurants and hotels" group, accounting for 46.1% of the increase. This contribution resulted mainly from an increase of 14.6% in the prices of this group.

"Transport" group accounted for 21.8% of the overall increase occurring during January 2013 compared with the same period of 2012.

"Clothing and footwear" group which contributed 22.5% of the total increase during January 2013 compared with the same period of 2012. This contribution resulted from an increase of 3.5% in the prices of this group.

Key points: • The inflation rate of consumer prices was 1.2% in January 2013 compared with same month in 2012.
• The CPI increased by 0.2% in January 2013 compared with December 2012.

For More Information please Visit:

www.scad.ae



adstatistics